

SPECIFICATION



Features :

- Output current level selectable by DIP S.W.
- 180~295VAC input only
- · Built-in active PFC function
- Protections: Short circuit / Over voltage / Over temperature
- · Cooling by free air convection
- · Fully isolated plastic case
- Built-in DALI interface and push dimming function
- Optional 12V/50mA auxiliary output (Model No.: LCM-40DA-AUX)
- IP20 design
- Logarithm or linear dimming curve selectable (Meet IEC62386-207)
- Temperature compensation function by external NTC
- No load power consumption <0.5W(<1.2W for LCM-40DA-AUX)(Note.7)
- · Power supplies synchronization function up to 10 units
- · Suitable for indoor LED lighting applications

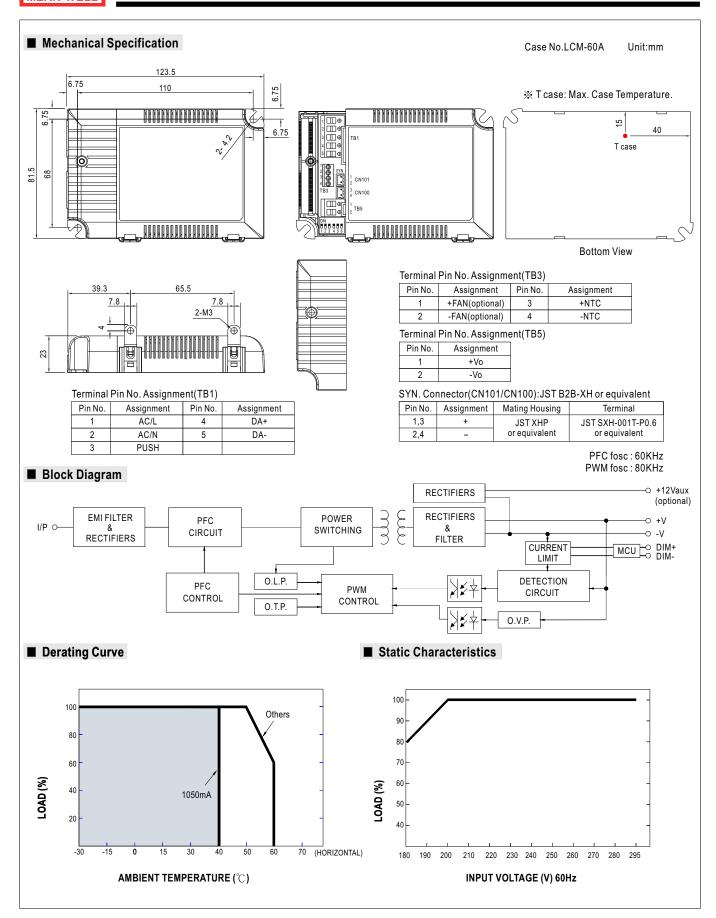




LCM-40DA MODEL SELECTABLE CURRENT Note.3 350mA 500mA 600mA 700mA 900mA 1050mA 2 ~ 80V DC VOLTAGE RANGE 2 ~ 100V 2 ~ 67V 2~57V 2 ~ 45V 2 ~ 40V RATED POWER 42W ±5% RIPPLE CURRENT OUTPUT RIPPLE & NOISE (max.) Note.2 700mVp-p NO LOAD OUTPUT VOLTAGE (max.) 110V 65V **CURRENT ACCURACY** SETUP, RISE TIME Note.5 500ms, 80ms / 230VAC at rated power HOLD UP TIME (Typ.) 16ms/230VAC at rated power **VOLTAGE RANGE** 180 ~ 295VAC 254 ~ 417VDC **FREQUENCY RANGE** POWER FACTOR (Typ.) PF≥0.975/230VAC, PF≥0.96/277VAC at rated power (Please refer to "Power Factor Characteristic" curve) TOTAL HARMONIC DISTORTION Total harmonic distortion will be lower than 20% when output loading is 75% or higher **INPUT EFFICIENCY (Typ.)** 91% AC CURRENT (Typ.) 0.23A/230VAC 0.2A/277VAC **INRUSH CURRENT (Typ.)** COLD START 20A(twidth=260µs measured at 50% Ipeak) at 230VAC LEAKAGE CURRENT <0.5mA / 240VAC SHORT CIRCUIT Constant current limiting, recovers automatically after fault condition is removed 110 ~ 130V PROTECTION OVER VOLTAGE Protection type: Shutdown o/p voltage, re-power on to recover **OVER TEMPERATURE** Shut down o/p voltage, re-power on to recover AUXILIARY POWER (optional) 12V @ 50mA for driving fan; Tolerance ±5% By external NTC(not provide with the power supply), please see "Temperature compensation operation" TEMP. COMPENSATION **FUNCTION** Please see "Dimming Operation" DIMMING Please see "Synchronization Operation" SYNCHRONIZATION -30 ~ +60°C (Refer to "Derating Curve") WORKING TEMP. 20 ~ 90% RH non-condensing **WORKING HUMIDITY ENVIRONMENT** STORAGE TEMP., HUMIDITY -40 ~ +80°C, 10 ~ 95% RH TEMP. COEFFICIENT ±0.03%/°C (0 ~ 50°C) VIBRATION 10 ~ 500Hz, 2G 10min./1cycle, period for 60min. each along X, Y, Z axes SAFETY STANDARDS UL8750, ENEC EN61347-1, EN61347-2-13, EN62384 independent, GB19510.14, GB19510.1 approved **DALI STANDARDS** Comply with IEC62386-101, 102, 207 SAFETY & WITHSTAND VOLTAGE I/P-O/P:3.75KVAC **EMC ISOLATION RESISTANCE** I/P-O/P:>100M Ohms / 500VDC / 25°C / 70% RH **EMC EMISSION** Compliance to EN55015, EN61000-3-2 Class C(≥40% rated power); EN61000-3-3; GB17625.1,GB17743 **EMC IMMUNITY** Compliance to EN61000-4-2,3,4,5,6,8,11, EN55024, EN61547 light industry level (surge 2KV), criteria A **MTBF** 193.6K hrs min. MIL-HDBK-217F (25°C) **OTHERS DIMENSION** 123 5*81 5*23mm (I *W*H) 0.24Kg; 54pcs/15Kg/1.12CUFT PACKING 1. All parameters NOT specially mentioned are measured at 230VAC input, rated load and 25°C of ambient temperature. NOTE 2. Ripple & noise are measured at 20MHz of bandwidth by using a 12" twisted pair-wire terminated with a 0.1uf parallel capacitor.

- 3. Please see "DIP switch table".
- 4. Derating may be needed under low input voltage. Please check the static characteristics for more details.
- 5. Length of set up time is measured at first cold start. Turning ON/OFF the power supply may lead to increase of the set up time.
- 6. Efficiency is measured at 500mA/80V output set by DIP switch.
- 7. No load power consumption<0.5W(LCM-40DA) and <1.2W(LCM-40DA-AUX) is measured at 180~277VAC, with lighting fixture connected and output current dimmed to 0%.
- 8. The power supply is considered as a component that will be operated in combination with final equipment. Since EMC performance will be affected by the complete installation, the final equipment manufacturers must re-qualify EMC Directive on the complete installation again.







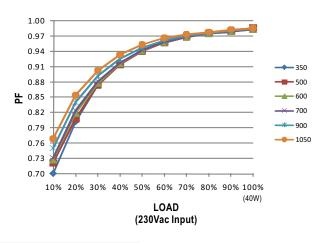
■ DIP Switch Table

LCM-40DA is a multiple-stage output current supply, selection of output current through DIP switch as table below.

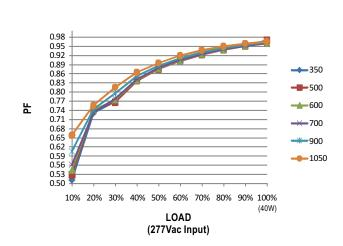
lo DIP S.W.	1	2	3	4	5	6
350mA						
500mA	ON					
600mA	ON	ON				
700mA(Factory Setting)	ON	ON	ON			ON
900mA	ON	ON	ON	ON		ON
1050mA	ON	ON	ON	ON	ON	ON

■ Power Factor Characteristic

Constant Current Mode

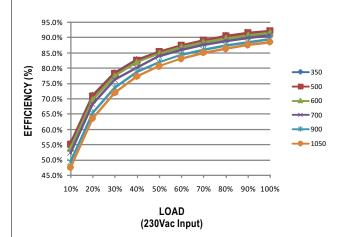


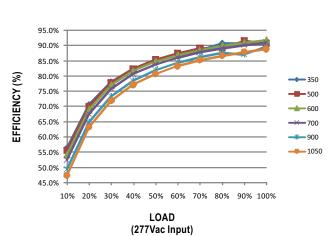
Constant Current Mode



■ EFFICIENCY vs LOAD

 $LCM-40DA\ series\ possess\ superior\ working\ efficiency\ that\ up\ to\ 91\%\ can\ be\ reached\ in\ field\ applications.$



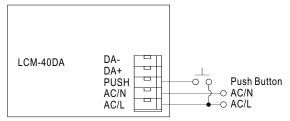


■ DIMMING OPERATION

☆PUSH dim(primary side)

Ignore	To avoid reaction on AC spike	<0.05 sec.	
Short push	Push to turn ON-OFF	0.1~1 sec.	
Long push	Dimming up or down	1.5~10 sec.	
Reset push	Setting light to 100%	>11 sec.	

- · Maximum number of drivers up to 10 pcs.
- Maximum length of the cable, from push button to last driver is 20 meter.
- · Factory setting at 100%.
- When the light is lower than 10% it will always dim up, or when the light output is higher than 90% it will always dim down.



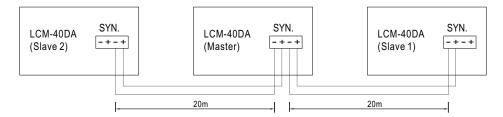
Warning: The pushbutton can only be connected in between the PUSH terminal of LCM-40DA and AC/L (brown or black color). It would cause short circuit if it is connected to AC/N.

※DALI interface(primary side)

- DALI protocol including 16 groups and 64 addresses.
- First step is fixed at 6% of output.

■ SYNCHRONIZATION OPERATION

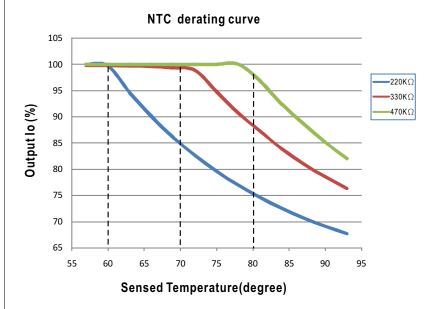
- 10 drivers(max.) synchronization (1 master + 9 slaves)
- Maximum cable length between each units : 20 meter.



NOTE: Please make sure all units are set to 100% dimming setting(factory default) before synchronizing.



■ TEMPERATURE COMPENSATION OPERATION



LCM-40DA have the built-in temperature compensation function (T ↑, lo ↓). By connecting a temperature sensor (NTC resistor) between the NTC +/terminal of LCM-40DA and the detecting point on the lighting system or the surrounding environment, output current of LCM-40DA could be correspondingly changed to ensure the long life of LED.

1.LCM-40DA can still be operated well when the NTC resistor is not connected and the value of output current will be the current level that you set through the DIP switch.

2.

NTC resistance	Output Current
220K	< 60°C, 100% of the rated current (corresponds to the setting current level) > 60°C, output current begin to reduce, details please refer to the curve.
330K	<70°C, 100% of the rated current (corresponds to the setting current level) >70°C, output current begin to reduce, details please refer to the curve.
470K	< 80°C, 100% of the rated current (corresponds to the setting current level) > 80°C, output current begin to reduce, details please refer to the curve.

Notes: 1. MW does not offer the NTC resistor and all the data above are measured by using THINKING TTC03 series.

- 2. If other brands of NTC resistor is applied, please check the temperature curve first.
- 3. Synchronization function of the power supply will be invalid when the "temperature compensation" function is in use.